Handout Enrichment

3 – 1 Section 15 Which Figure Am I?

Aim of the game: Match the clues to the cards.

Number of players: Divide the class into 2 teams.

Materials:

- 16 playing cards to cut out (See pages 2 to 5.)
- List of 8 clues

Rules of the game:

- Cut out the 16 playing cards.
- Hand out the cards to the 2 teams. Make sure that Team 1 gets the cards marked "1" and that Team 2 gets the cards marked "2."
- Read the first clue out loud, or have a student read it.
- The students must match the clue to one of their cards. The first team to answer scores a point.
- The game ends when all the clues have been read.
- The team with the higher score wins the game.

Clues

I am a figure with a perimeter of 26 cm and an area of 40 square units.

I am a figure with a perimeter of 24 cm and an area of 19 square units.

I am a figure with a perimeter of 30 cm and an area of 28 square units.

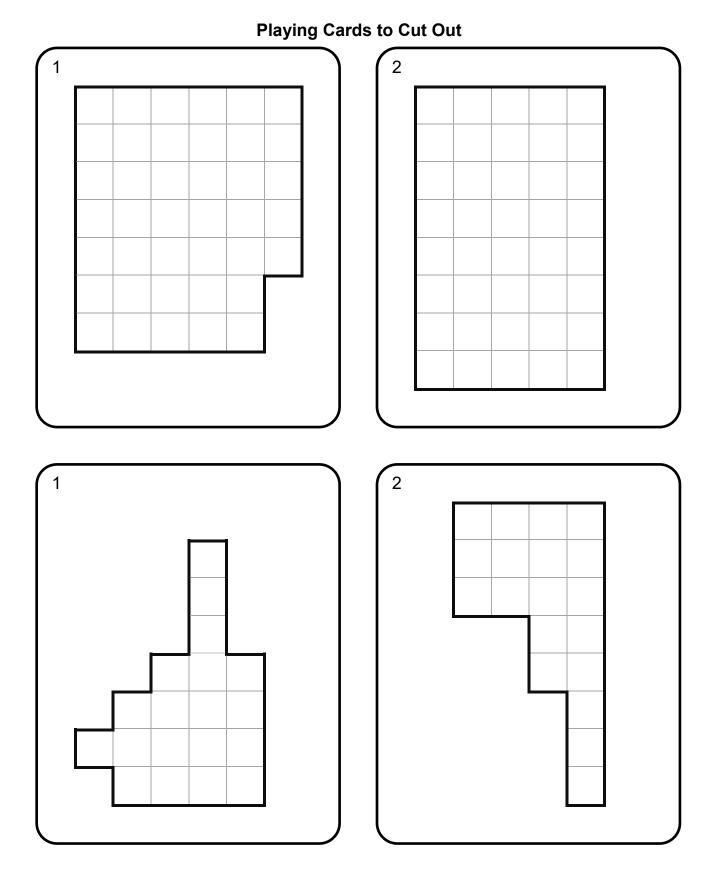
I am a figure with a perimeter of 22 cm and an area of 18 square units.

I am a figure with a perimeter of 32 cm and an area of 35 square units.

I am a figure with a perimeter of 36 cm and an area of 20 square units.

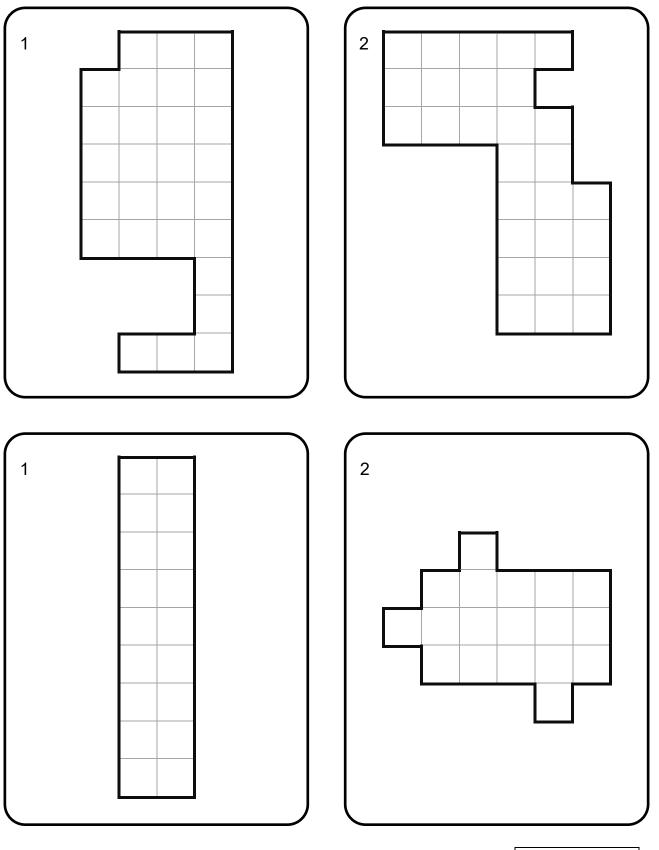
I am a figure with a perimeter of 34 cm and an area of 20 square units.

I am a figure with a perimeter of 30 cm and an area of 30 square units.



Enrichment Grade 4

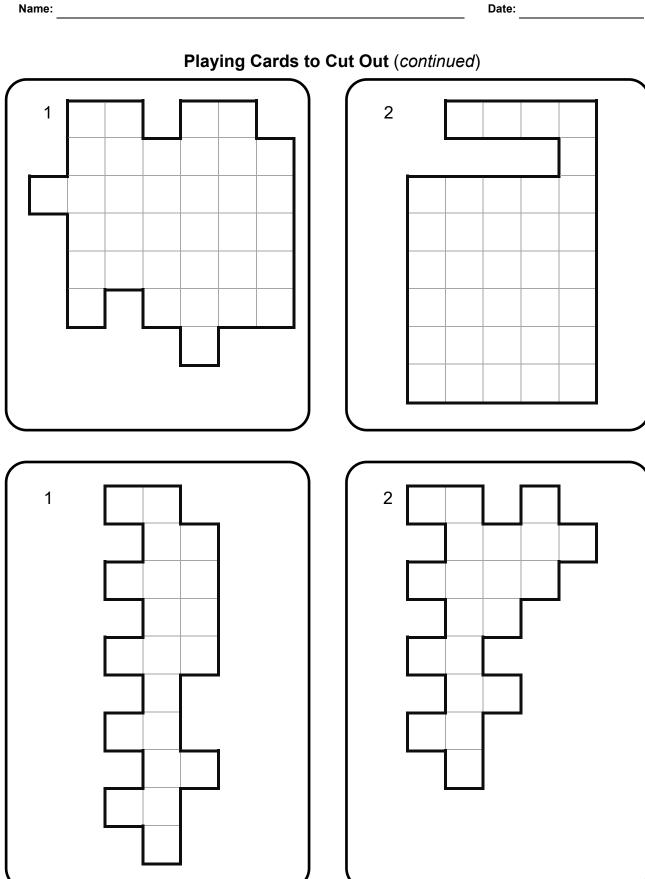
© ERPI Reproduction and/or adaptation authorized solely for classroom use with the *Numbers*, 2nd Edition, workbooks.



Playing Cards to Cut Out (continued)

Enrichment Grade 4

© ERPI Reproduction and/or adaptation authorized solely for classroom use with the *Numbers*, 2nd Edition, workbooks.



Enrichment Grade 4

© ERPI Reproduction and/or adaptation authorized solely for classroom use with the *Numbers*, 2nd Edition, workbooks.

