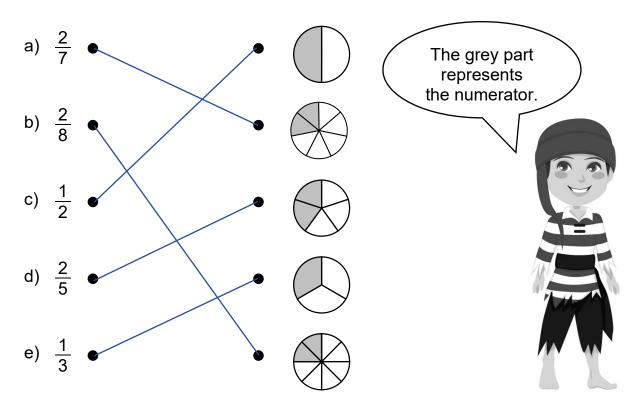
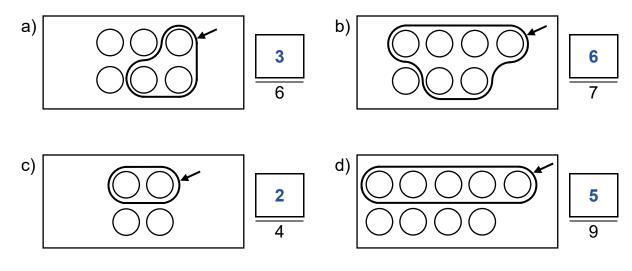
Date:



1. Match each fraction to the correct circle.



2. Complete each fraction by writing the numerator.

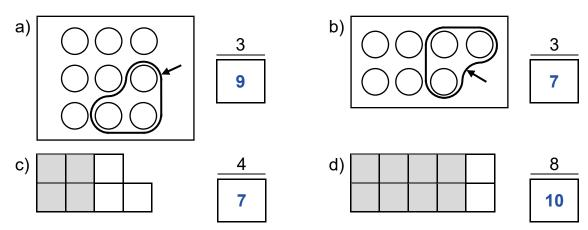


Reinforcement Grade 3

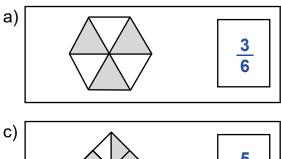
© ERPI Reproduction and/or adaptation authorized solely for classroom use with the *Numbers*, 2nd Edition, workbooks.

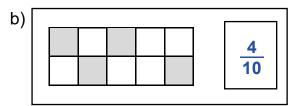
NUMBERS Mathematics 6149650

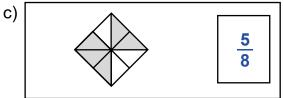
3. Complete each fraction by writing the denominator.

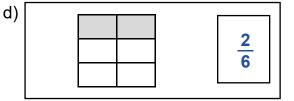


4. Write the fraction represented by the grey part of each figure.

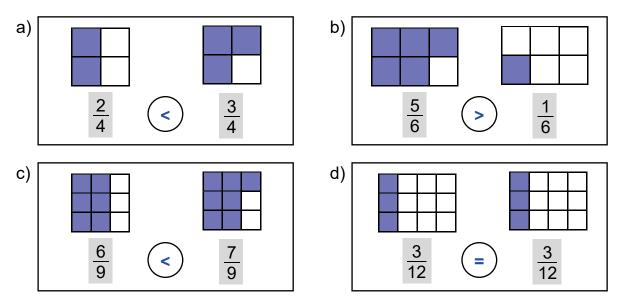








5. Represent the fractions and then compare them using <, > or =.



Reinforcement Grade 3

© ERPI Reproduction and/or adaptation authorized solely for classroom use with the *Numbers*, 2nd Edition, workbooks.

NUMBERS Mathematics 6149650