## Handout 1 – 1

## Enrichment

ANSWER KEY

1 - 1 Section 1

**Abacuses** 

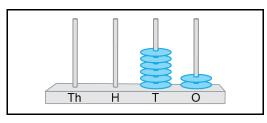
- **Read** each expression in the left-hand column.
- Represent the number on the abacus in the centre column.
  Regroup numbers if you need to.

• Write the number in the right-hand column.

Remember: you cannot put more than 9 beads on a wire.

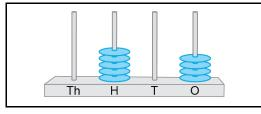


a) 5 T + 12 O



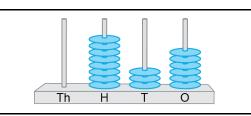
**62** 

b) 18 T + 3 H + 24 O



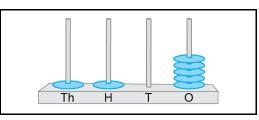
**504** 

c) 36 O + 40 T + 4 H



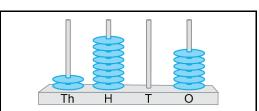
836

d) 5 H + 55 O + 55 T



1105

e) 27 H + 16 O + 9 T



2806