
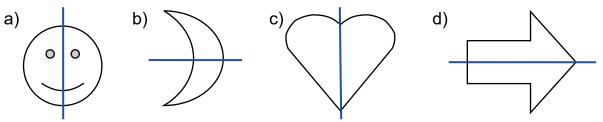
HandoutReinforcementANSWER1-4
Section 4Symmetric Figures - Reflection -
Frieze PatternsKEY

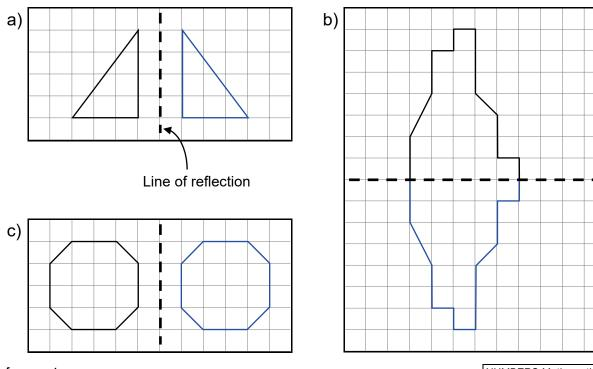
1. Circle the object that is symmetric.



2. Draw a line of symmetry on each figure. Use a ruler.



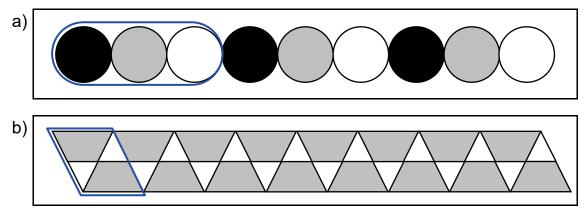
3. Refer to the line of reflection to draw the image of each figure.



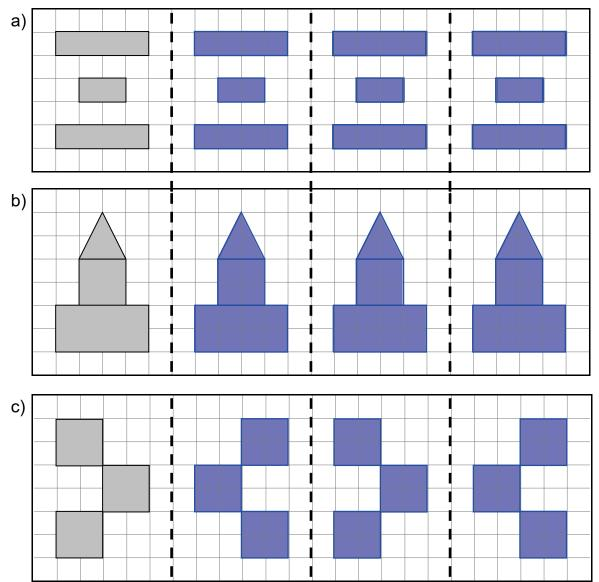
Reinforcement Grade 3 © ERPI Reproduction and/or adaptation authorized solely for classroom use with the *Numbers*, 2nd Edition, workbooks.

NUMBERS Mathematics 6149650

4. Circle the pattern in each frieze.



5. Continue each frieze.



Reinforcement Grade 3 © ERPI Reproduction and/or adaptation authorized solely for classroom use with the *Numbers*, 2nd Edition, workbooks.

NUMBERS Mathematics 6149650